

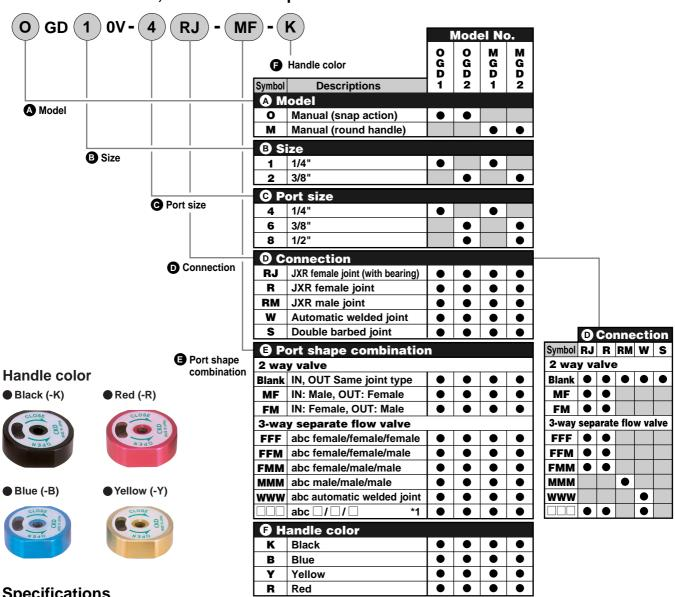
# Parts compatible with other variations

OGD\*0V/MGD\*0V Series

Custom order

Model		Variations	
OGD10V OGD20V MGD10V MGD20V	Body options (pages 28 to 32)  Connection  Port shape combination  Handle color	Name of the same o	
	Safety specification options (page 33)  Locking mechanism  Double action mechanism	ADDRESS OF THE PARTY OF THE PAR	

# How to order OGD-V, MGD-V Series options



## **Specifications**

Refer to specification pages for each series.

<sup>\*1</sup> F: Female, M: Male, W: Automatic welded joint, all joints can be combined.

## Manual valve for process gas

OGD10V 2 way valve

**Custom order** 

#### **Dimensions**

●OGD10V-4RJ-K (B, Y, R) (1/4" JXR female joint (with bearing) type)

●OGD10V-4W-K (B, Y, R) (1/4" automatic welded joint type)

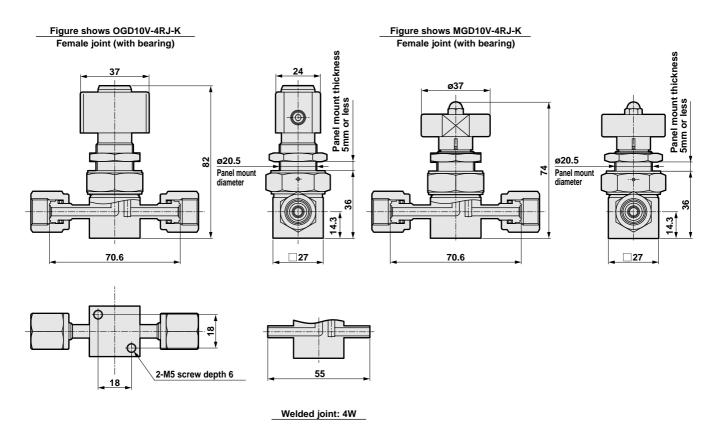
●MGD10V-4RJ-K (B, Y, R) (1/4" JXR female joint (with bearing) type)

●MGD10V-4R-K (B, Y, R) (1/4" JXR female joint type)

●MGD10V-4RM-K (B, Y, R) (1/4" JXR male joint type)

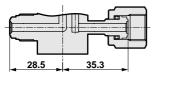
●MGD10V-4W-K (B, Y, R) (1/4" automatic welded joint type)

●MGD10V-4S-K (B, Y, R) (1/4" double barbed joint type)

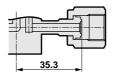


- ●OGD10V-4RJ- FM (B, Y, R) (1/4" JXR female (with bearing) male combination type)
  ■OGD10V-4R- FM (B, Y, R) (1/4" JXR female male combination type)
  ■MGD10V-4RJ- FM (B, Y, R) (1/4" JXR female (with bearing) male combination type

- ■MGD10V-4R- FM (B, Y, R) (1/4" JXR female male combination type)



Female joint (with bearing)



Female joint: 4R



Male joint: 4RM

# OGD10V Series MGD10V Series

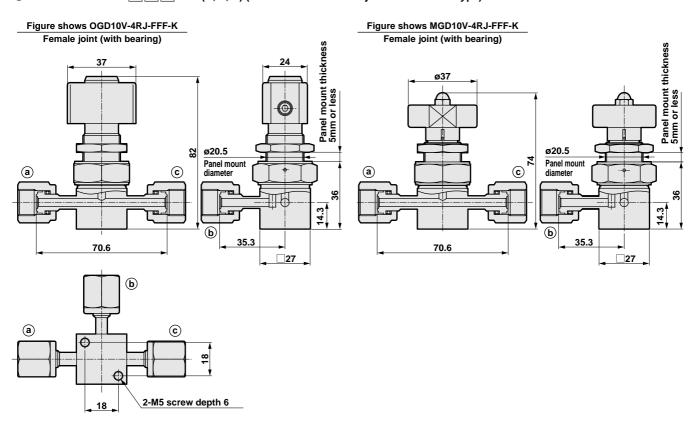
## OGD10V MGD10V 3-way separate flow valve

# **Custom order**

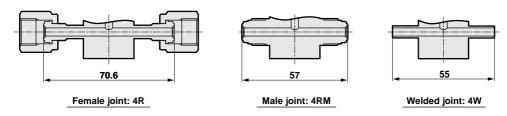
(c)

#### **Dimensions**

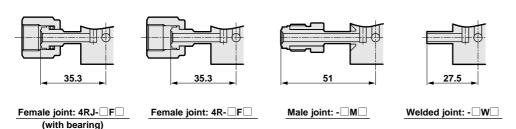
- ●OGD10V-4RJ-□□□-K (B, Y, R) (1/4" JXR female joint (with bearing) combination type)
- ●OGD10V-4R-□□□-K (B, Y, R) (1/4" JXR female joint combination type)
- ●OGD10V-4RM-MMM-K (B, Y, R) (1/4" JXR male joint type)
- OGD10V-4W- ☐ ☐ K (B, Y, R) (1/4" automatic welded joint combination type)
- ●MGD10V-4RJ-□□□-K (B, Y, R) (1/4" JXR female joint (with bearing) combination type)
- ●MGD10V-4R- □ □ -K (B, Y, R) (1/4" JXR female joint combination type)
- ●MGD10V-4RM-MMM-K (B, Y, R) (1/4" JXR male joint type)
- ●MGD10V-4W-□□□-K (B, Y, R) (1/4" automatic welded joint combination type)



#### <Main port >



# <Branch port>



#### Manual valve for process gas

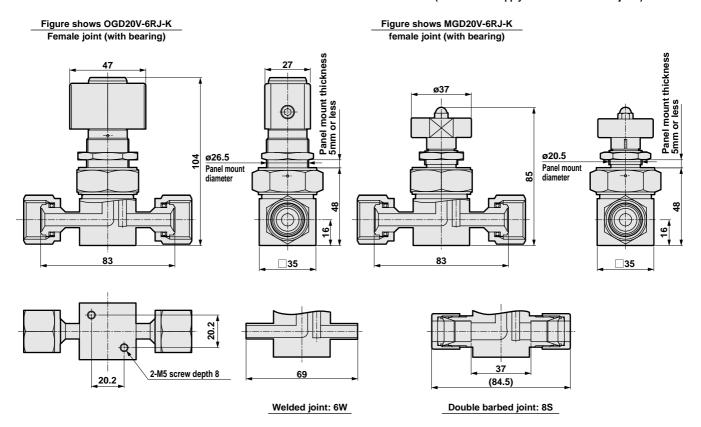
OGD20V 2 way valve

**Custom order** 

#### **Dimensions**

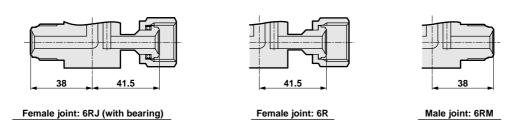
- ●OGD20V-6RJ-K (B, Y, R) (3/8" JXR female joint (with bearing) type)
- ●OGD20V-6W-K (B, Y, R) (3/8" automatic welded joint type)
- ●MGD20V-6RJ-K (B, Y, R) (3/8" JXR female joint (with bearing) type)
- ●MGD20V-6R-K (B, Y, R) (3/8" JXR female joint type)
- ●MGD20V-6RM-K (B, Y, R) (3/8" JXR male joint type)
- ●MGD20V-6W-K (B, Y, R) (3/8" automatic welded joint type)
- ●MGD20V-6S-K (B, Y, R) (3/8" double barbed joint type)

·The 1/2-inch size is also available. The face-to-face distance is the same as the 3/8-inch size. (This does not apply to the double-barbed joint.)



- ●OGD20V-6RJ-FM (B, Y, R) (3/8" JXR female (with bearing) male combination type)
  ■OGD20V-6R-FM (B, Y, R) (3/8" JXR female male combination type)
- MGD20V-6RJ- FM K (B, Y, R) (3/8" JXR female (with bearing) male combination type)
- ●MGD20V-6R-FM-K (B, Y, R) (3/8" JXR female male combination type)

·The 1/2-inch size is also available. The face-to-face distance is the same as the 3/8-inch size.



OGD20V 3-way separate flow valve

**Custom order** 

(c)

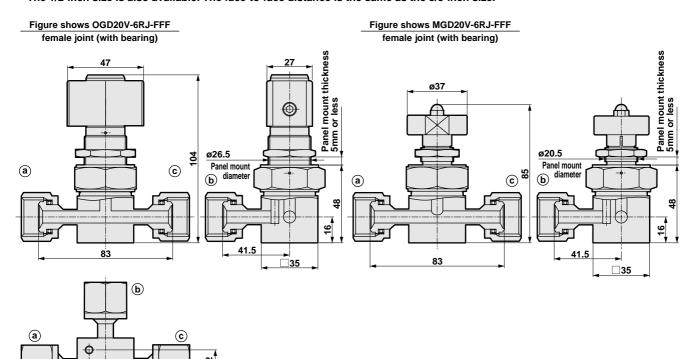
#### **Dimensions**

- ●OGD20V-6RJ- (3/8" JXR female joint (with bearing) combination type)
- ●OGD20V-6RM-MMM (3/8" JXR male joint type)
- ●OGD20V-6W- ☐☐☐ (3/8" automatic welded joint combination type)
- ●MGD20V-6RJ- (3/8" JXR female joint (with bearing) combination type)

2-M5 screw depth 8

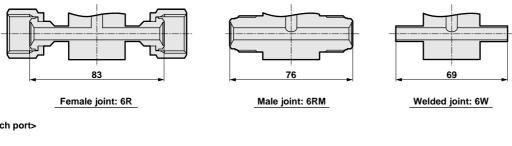
- ●MGD20V-6RM-MMM (3/8" JXR male joint type)
- ●MGD20V-6W- □□□ (3/8" automatic welded joint combination type)

·The 1/2-inch size is also available. The face-to-face distance is the same as the 3/8-inch size.



<Main port >

20.2



<Branch port>

